IAN R. SMITH MEMORIAL LIBRARY & DOCUMENTATION CENTER ICLARM

Libuary



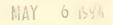
NOAA Technical Report NMFS SSRF-734 Escape of King Crab, Paralithodes camtschatica, From Derelict Pots

William L. High and Donald D. Worlund

May 1979



Marine Biological Laboratory/ Woods Hole Occurring raphic Institution



Vloods Hole, MA 02543

U.S. DEPARTMENT OF COMMERCE National Oceanic and Atmospheric Administration National Marine Fisheries Service

NOAA TECHNICAL REPORTS

National Marine Fisheries Service, Special Scientific Report-Fisheries

The major responsibilities of the National Marine Fisheries Service (NMFS) are to monitor and assess the abundance and geographic distribution of lishery resources, to understand and predict fluctuations in the quantity and distribution of these resources, and to establish levels for optimum use of the resources. NMFS is also charged with the development and implementation of policies for managing national fishing grounds, development and enforcement of domestic fisheries regulations, surveillance of foreign fishing off. United States coastal waters, and the development and enforcement of international fishery agreements and policies. NMFS also assists the fishing industry through marketing service and economic analysis programs, and mortgage insurance and vessel construction subsidies. It collects, analyzes, and publishes statistics on various phases of the industry.

The Special Scientific Report – Fisheries series was established in 1949. The series carries reports on scientific investigations that document long-term continuing programs of NMFS, or intensive scientific reports on studies of restricted scope. The reports may deal with applied fishery problems. The series is also used as a medium for the publication of bibliographies of a specialized scientific nature.

NOAA Technical Reports NMFS SSRF are available free in limited numbers to governmental agencies, both Federal and State. They are also available in exchange for other scientific and technical publications in the marine sciences. Individual copies may be obtained (unless otherwise noted) from D825. Technical Information Division, Environmental Science Information Center, NOAA, Washington, D.C. 20235. Recent SSRFs are:

649 – Distribution of forage of skipjack tuna (*Euthynnus pelamis*) in the eastern tropical Pacific By Maurice Blackburn and Michael Laurs January 1972, in \pm 16 p $_{\circ}$ 7 figs $_{\circ}$ 3 tables. For sale by the Superintendent († Documents, U.S., Government, Printing, Office, Washington, D.C. 20402.

650. Effects of some antioxidants and EDTA on the development of rancidity in Spanish mackerel (*Scomberomorus maculatus*) during frozenstorage By Robert N. Farragut, February 1972, iv. + 12 p., 6 figs., 12 tables. For sale by the Superintendent of Documents, U.S. Government Printing Office, Washington, D.C. 20402.

651 . The effect of premortem stress, holding temperatures, and freezing on the biochemistry and quality of skipjack tuna. By Ladell Crawford April 1972, iii \pm 23 p., 3 figs., 4 tables. For sale by the Superintendent of Documents, U.S. Government Printing Office, Washington, D.C. 20402.

653. The use of electricity in conjunction with a 12.5-meter (Headrope) Gulf-of Mexico shrimp trawl in Lake Michigan, By James E. Ellis March 1972, iv \pm 10 p. 11 figs. 4 tables For sale by the Superintendent of Documents. U.S. Government Printing Office, Washington, D.C. 20402.

654 An electric detector system for recovering internally tagged menhaden, genus *Brecoortia* By R O Parker, Jr February 1972, $m \pm 7$, p_s , 3 figs. 1 app table For sale by the Superintendent of Documents, U/S Government Printing Office, Washington, D C 20402.

655 – Immobilization of fingerling salmon and trout by decompression By Doyle F. Sutherland -March 1972, iii + 7 p., 3 figs , 2 tables. For sale by the Superintendent of Documents, U.S. Government Printing Office Washington, D.C. 20402

656 The calico scallop, Argopecten gibbus, By Donald M. Allen and T. J. Costello. May 1972, iii \pm 19 p., 9 figs., 1 table. For sale by the Superintendent of Documents, U.S. Government Printing Office, Washington, D.C. 20402

157 . Making fish protein concentrates by enzymatic hydrolysis: A status report on research and some processes and products studied by NMFS. By Malcolm B. Hale. November 1972, v \pm 32 p. 15 figs., 17 tables, 1 app. table. For sale by the Superintendent of Documents, U.S. Government Printing Office, Washington, D.C. 20402.

658 - Last of fishes of Alaska and adjacent waters with a guide to some of their literature By Jay C. Quast and Elizabeth L. Hall. July 1972, iv. + 47 p. For sale by the Superintendent of Documents, U.S. Government Printing Office, Washington, D.C. 20402.

659 . The Southeast Fisheries Center bionumeric code. Part I: Fishes By Harvey R. Bullis, Jr., Richard B. Roe, and Judith C. Gatlin, July 1972, xl. + 95 p., 2 figs. For sale by the Superintendent of Documents, U.S. Government Printing Office, Washington, D.C. 20402

 $^{(60)}$. A treshwater fish electro-motivator (FFEM)-its characteristics and operation. By James E. Ellis and Charles C. Hoopes. November 1972, in \pm 11 p., 2 figs.

661 A review of the hiterature on the development of skipjack tuna fisheries in the central and western Pacific Ocean. By Frank J. Hester and Tanuo Otsu. January 1973, m. + 13 p., 1 fig. For sale by the Superintendent of Documents, U.S. Government Printing Office, Washington, D.C. 20402.

662 Seasonal distribution of tunas and billfishes in the Atlantic. By John P. Wise and Charles W. Davis, January 1973, iv + 24 p., 13 figs., 4 tables. For sale by the Superintendent of Documents, U.S. Government Printing Office, Washington, D.C. 20402.

663 – Fish larvae collected from the northeastern Pacific Ocean and Puget Sound during April and May 1967. By Kenneth D, Waldron, Dccember 1972, m \pm 16 p. 2 hgs, 1 table, 4 app. tables. For sale by the Superintendent of Documents, U.S. Government Printing Office, Washington, D C 20402

564 – Tagging and tag-recovery experiments with Atlantic menhaden, *Brevoortia tyrannus*. By Richard L. Kroger and Robert L. Dryfoos, December 1972, iv + 11 p., 4 ligs , 12 tables. For sale by the Superintendent of Documents, U.S. Government Printing Office, Washington, D.C. 20402

665 Larval tish survey of Humbolt Bay, California, By Maxwell B. Eldrige and Charles F. Bryan, December 1972, ni + 8 p., 8 figs., 1 table. For sale by the Superintendent of Documents, U.S. Government Printing Office, Washington, D.C. 20402

666 – Distribution and relative abundance of fishes in Newport River, North Carolina, By William R. Turner and George N. Johnson. September 1973, iv \pm 23 p. 1 fig., 13 tables. For sale by the Superintendent of Documents, U.S. Government Printing Office, Washington, D.C. 20402.

667. An analysis of the commercial lobster (*Homarus americanus*) tishery along the coast of Maine, August 1966 through December 1970. By James C. Thomas June 1973, $y \pm 57$ p., 18 figs., 11 tables. For sale by the Superintendent of Documents, U.S. Government Printing Office, Washington, D.C. 20402.

668 An annotated bibliography of the cunner, *Tautogolabrus adspersus* (Wilbaum). By Fredric M. Serchuk and David W. Frame. May 1973, ii + 43 p. For sale by the Superintendent of Documents, U.S. Government Printing Office, Washington, D.C. 20402.

669 – Subpoint prediction for direct readout meterological satellites. By L. E. Eber August 1973, úi \pm 7 p., 2 figs., 1 table. For sale by the Superintendent of Documents, U.S. Government Printing Office, Washington, D.C. 20402

670 Unharvested fishes in the U.S. commercial fishery of western Lake Eric in 1969 By Harry D. Van Meter, July 1973, iii + 11 p., 6 figs., 6 tables. For sale by the Superintendent of Documents, U.S. Government Printing Office, Washington, D.C. 20402.

671 – Coastal upwelling indices, west coast of North America, 1946-71. By Andrew Bakun–June 1973, iv \pm 103 p., 6 figs., 3 tables, 45 app. figs. For sale by the Superintendent of Documents, U.S. Government Printing Office, Washington, D.C. 20402.

NOAA Technical Report NMFS SSRF-734



Escape of King Crab, *Paralithodes camtschatica,* From Derelict Pots

William L. High and Donald D. Worlund

May 1979

Marine Biological Laboratory/ Woods Hole Oceanographic Institution

MAY 6 1996

Woods Hole, MA 02543

U.S. DEPARTMENT OF COMMERCE Juanita M. Kreps, Secretary National Oceanic and Atmospheric Administration Richard A. Frank, Administrator Terry L. Leitzell, Assistant Administrator for Fisheries

National Marine Fisheries Service

The National Marine Fisheries Service (NMFS) does not approve, recommend or endorse any proprietary product or proprietary material mentioned in this publication. No reference shall be made to NMFS, or to this publication furnished by NMFS, in any advertising or sales promotion which would indicate or imply that NMFS approves, recommends or endorses any proprietary product or proprietary material mentioned herein, or which has as its purpose an intent to cause directly or indirectly the advertised product to be used or purchased because of this NMFS publication.

DOCUMENTATION CENTER ICLARM

CONTENTS

Page


Introduction 1
History of the problem 1
Magnitude of pot loss
Experimental design
Materials and methods
Description of pots
Selecting, handling, and tagging crab
Unbaited pot experiments
Box shaped pots
Fiberglass pyramid pots
Radical pyramid pots
Conical snow crab pots
Crowding experiment
Baited pot experiment
Confined crab viability experiment
Incidental catch observations
Results
Escape from standard pots
Effect of bait or dead crab
Mortality in pots
Tag returns 9
Viability of escaped crab
Incidental catches
Summary and conclusions
Acknowledgments
Literature cited

Figures

1.	This abandoned Japanese-type snow crab pot, recovered 3 mo after close of the commercial fishing	
	season, contained 12 king crab and 14 snow crab	2
2.	Dimensions and weights for crab pots used in the experiments	4
3.	Average escapement retransformed to percent for small and large king crab from standard pots	8
4.	King crab escapement from baited and unbaited pots after various soak intervals	8
5.	Entry of new king crab into pots containing herring, dead crab, or no bait	9

Tables

1.	Escapement and soak time of undersize and legal-size king crab for various pot types	6
2.	Escapement of legal-size king crab from standard pots	7
3.	Escapement of undersize king crab from standard pots	7
4.	Observed mortality in pots at retrieval for tagged king crab confined in pots of various designs or	
	configurations	10
5.	Combined return of tags from undersize and legal-size king crab that escaped from each 1974 experi-	
	ment during various soak intervals	11
6.	Combined return of tags from undersize and legal-size king crab that escaped from each 1975 experi-	
	ment during various soak intervals	11



Escape of King Crab, Paralithodes camtschatica, From Derelict Pots

WILLIAM L. HIGH and DONALD D. WORLUND¹

ABSTRACT

Loss of 10% per season of pots (traps) in the Alaskan fishery for the king crab, *Paralithodes* camtschatica, has raised the question of possible loss of crabs and fishes to the dereliet, or lost, pots which continue to fish. We conducted a series of experiments during 1974 and 1975 in which tagged king erab were placed in several types of pots and returned to the bottom (soaked) for periods of 1-16 days. As controls, we released some tagged king erab in Chiniak Bay, Kodiak Island, Alaska. Tagged crab missing from the pots at time of recovery were credited with escape.

The experiments demonstrated that 92% of undersize and 80% of legal-size king crab readily escaped the derelict pots. Mortality among crab held in pots for various experiments ranged up to 12%. Crab that escaped within 1-4 days were recovered by commercial fishermen at about the same rate as those released in Chiniak Bay near the experiment site. However, those released after a 10- to 16-day confinement were returned at a much lower rate. Some commercially valuable fishes—such as Pacific halibut, *Hippoglossus stenolepis*—were also caught in the experimental pots.

INTRODUCTION

King crab fishermen in Alaskan waters report losing about 10% of their pots (traps) per season as a result of various mishaps. Lost, or derelict, pots continue to attract crabs and other animals for sometime. Animals unable to escape from derelict pots eventually die. Species most frequently taken with king crab pots include the king crab, genus *Paralithodes*; the snow (Tanner) crab, genus *Chionoecetes*; the Pacific halibut, *Hippoglossus* stenolepis; and the Pacific cod, *Gadus macrocephalus*.

As part of an effort to estimate the mortality of crabs and other species in derelict pots, the National Marine Fisheries Service, in cooperation with the Alaska Department of Fish and Game, conducted several experiments during 1974 and 1975 in Chiniak Bay near Kodiak, Alaska. Our aim was to learn more about the significance of derelict pots on the king crab resource. Specifically, we wished to determine: 1) the rate of escape of undersize and legal-size king crab from four types of pots; 2) the effect of crowding upon escape; 3) the effect of baited pots and the presence of dead crab upon escape rate; and 4) the effects of confinement on subsequent recapture of tagged king crab.

We did not simultaneously conduct independent tests to determine entry rates of crab into king crab pots. However, crab entry would not be critical if our study were to show that all those entering would eventually escape.

If destruction of animals was found to be significant, then it would be appropriate to equip king crab pots with a degradable panel, that is, a portion of the enclosure which would deteriorate rapidly and finally disintegrate when left in the sea unattended. Degradable panels

Northwest and Alaska Fisheries Center, National Marine Fisheries Service, NOAA, 2725 Montlake Boulevard East, Seattle, WA 98112. (featuring web, secured by natural fibers) are already a standard part of sablefish, *Anoplopoma fimbria*, traps (Hipkins 1974) and have been proposed for king crab pots.² However, the cost in time to fishermen to maintain degradable panels is significant; therefore, they should not be required unless the benefits justify the expense.

HISTORY OF THE PROBLEM

Although some king crab fishing by U.S. fishermen began just before the Second World War (1941-45), it was not until nearly 1960 that the fishery was well established. The peak catch of 159.2 million pounds by about 300 vessels was reached in 1966. Fishing effort has continued to be high since 1965, but the catch has declined and was only 97.8 million pounds in 1975 (Rod Kaiser⁴).

Concern for the possible detrimental effects of derelict pots has been expressed in several quarters. Crab fishermen reported occasionally retrieving lost pots containing numerous crabs which they believed would die and attract other crabs, repeating the cycle until the trap was destroyed. Both crab and halibut fishermen observed that halibut often enter baited pots and are quickly attacked and killed by sand fleas (amphipods), ending up as bait within the pot for at least a short time.

Scientists studying gear operations expressed concern because available evidence suggested that heavy steelframed pots with synthetic enclosure webbing would remain intact for some years. Occasionally, during research cruises, derelict pots were recovered which had apparently been submerged for 1 or more years. They

³In 1976, the Alaska Board of Fisheries directed that after 1 July 1978, a degradable panel be placed in all king crab pots. 1976 Alaska Commercial Fishing Regulations, 1976-77 ed., p. 42.

Rod Kaiser, Alaska Department of Fish and Game, Kodiak, AK 99615, pers. commun., September 1976.

contained numerous crabs and seemed to be in good working order.

Interviews with fishermen revealed common causes of pot loss including: 1) buoyline breakage from chafing or entanglement in vessel propellers; 2) buoy puncture by sea lions; 3) pots carried into deeper water when tangled in gear such as trawls, longline, or other pots; and 4) buoyline entanglement during set, so line is too short and buoys are carried under the surface.

MAGNITUDE OF POT LOSS

The year 1960 was the beginning of rapid growth in U.S. king crab fishing. By 1964, about 270 vessels participated in the fishery. The number of pots fished varied greatly among vessels because of variations in vessel size and changing Alaska regulatory limits for pots fished per vessel. In the 1969-70 season, 354 vessels fished an average of 70 pots each (Rod Kaiser, see footnote 3). Fishermen generally agree that about 10% of their pots are lost each season. Some vessels reported pot losses of up to 50%, but such losses were uncommon. To develop an estimated number of lost pots, we assume that 300 vessels fished an average of 60 pots each per year from 1960 to 1975. About 10%, or 27,000, of the 270,000 pots fished during the 15 yr may have been lost. Based upon the engineering longevity estimate of 15 yr for pots (Richard McNeely⁴), we can assume that many lost pots may still be fishing. The others would no longer catch crabs because of damage by fishing gear—such as trawl, longline, and other pots—or because of environmental conditions—such as pots settling into sand at shallow depths (Rearden 1976). Sea lions could also have damaged the pots.

In view of those estimates, and from interviews with fishermen, we conclude that there are thousands of pots in fishing condition lying on commercial crab grounds. Occasional derelict pot recoveries confirm that crabs continue to enter them (Fig. 1). The problem of derelict pots, then, lies with the number of fishable pots and the mortality of crabs entering them.

⁴Richard McNeely, Northwest and Alaska Fisheries Center, National Marine Fisheries Service, NOAA, Seattle, WA 98112, pers. commun., December 1976.



Figure 1.—This abandoned Japanese-type snow crab pot, recovered 3 mo after close of the commercial fishing season, contained 12 king crab and 14 snow crab. One of each species was dead.

EXPERIMENTAL DESIGN

While one of our objectives was to learn whether king crab could escape from various styles of pots, we also wanted to estimate the effect of confinement or possible injury during escape on crab viability. Tagged undersize king crab (120-139 mm eve socket to posterior margin of the carapace) and legal-size king crab (150-169 mm long) were placed in pots and returned to the sea floor. Following a predetermined "soak" (period on the bottom) of up to 16 days, pots were recovered to identify those crab remaining, including those alive or dead, and new untagged king crab that entered the pots during the soak. Tagged king crab were also released from the vessel into Chiniak Bay (free-release) to permit observation of any difference in returns between 1) those confined to pots until their escape and 2) crab subjected only to the tagging process. Four factors-escape, mortality, new entries, and tag returns-were then compared with length of soak. Since each factor might be influenced by pot design, we selected styles in use by Kodiak area fishermen.

Results of preliminary experiments conducted in 1974 prompted us to expand the study during 1975 to include escape and recovery data from other styles of pots. We also wanted to learn whether presence of bait (chopped herring in bait containers) or dead king crab influenced the entry or escape rate.

As a further estimate of effects upon viability caused by confinement, some tagged crab, remaining in study pots that had been soaked for 10-16 days, were released at the surface from recovered pots to observe their recovery rate—compared with crab that had escaped during the soak.

MATERIALS AND METHODS

Many styles of king crab pots are used in the Alaska fishery regularly as well as experimentally by fishermen and researchers.

Description of Pots

The principal types of commercial crab pots were tested to determine whether size, shape, or tunnel configuration might affect crab escapement. Whenever possible, gear and handling techniques were those used in the commercial fishery so that derelict pot conditions would be simulated.

Most pots were box-shaped (Fig. 2A). Pot dimensions were 183-213 cm (6-7 ft) square and 76-99 cm (30-39 in) high. Weight varied between about 182 and 318 kg (400 and 700 lb) each, depending upon the size and amount of steel used. Tunnel entrance frames varied from 89 by 19 cm (35 by $7^{1/2}$ in) to 102 by 20 cm (40 by 8 in). Several mesh sizes between 10 and 20 cm (4 and 8 in) were used on various pots.

The nesting pyramid-shaped pot had a steel-framed base 203 cm (80 in) square with a top frame 122 cm (48

in) square, 61 cm (24 in) above the base (Fig. 2B). The frame was enclosed with 15-cm (6-in) mesh except for the fiberglass top and circular tunnel which provided a 43-cm (17-in) diameter entrance. This style pot is mostly used by small vessels having limited deck storage. Seven of these pots occupy a space 203 cm (80 in) square by 157 cm (62 in) high.

Ray Spagnola, master of the MV Tammy hired to fish the study pots, had some custom-made nesting pyramid pots which we designated as "radical pyramid pots" (Fig. 2C). This pot's dimensions were 213 cm (84 in) square at the base with a 122 cm (48 in) upper square frame. Vertical height was 86 cm (34 in). The tunnel consisted of a web-covered steel frame angled 29 cm $(11^{1/2}$ in) down into the pot. Extra framing for a dumping door on one side caused the pots to be unbalanced. Part way through the experiment, counterweights were placed opposite the door.

Small, light-weight nesting conical pots, of the type used by Japanese fishermen for snow crab in the Bering Sea, were recently entered into use in the Kodiak area king crab fishery aboard small boats (Fig. 2D). These conical pots were 152 cm (60 in) in diameter at the base, tapering to 81 cm (32 in) at a height of 69 cm (27 in). A 23-cm (9-in) long tapered plastic collar diminishing from 53 cm (21 in) at the top to 41 cm (16¹/₄ in) at the orifice served as a tunnel. They were designed to be fished at intervals along a groundline, in contrast to heavy king crab pots which are fished individually from a buoyline.

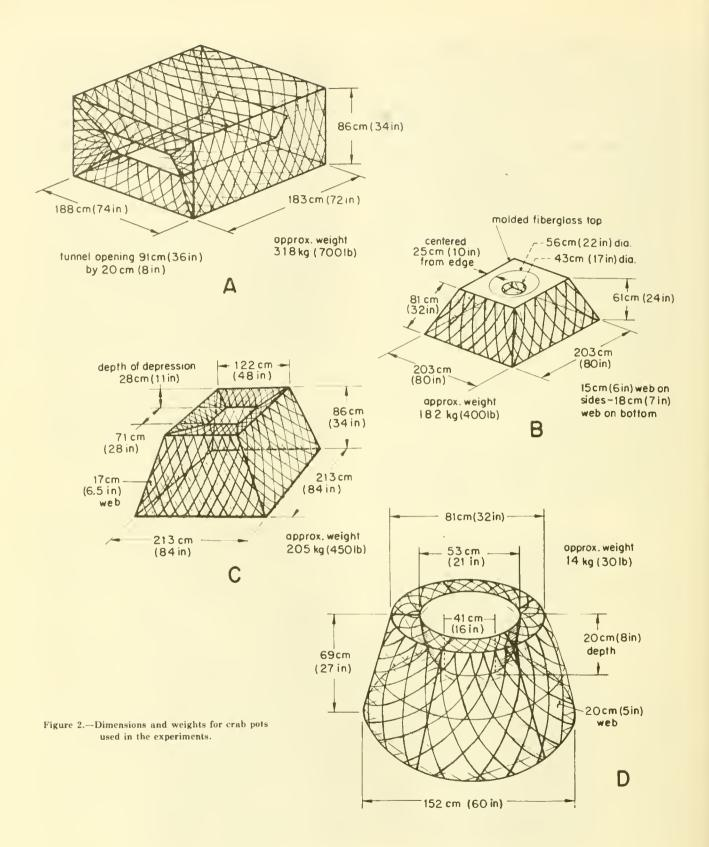
Selecting, Handling, and Tagging Crab

Two sizes of king crab were selected, smaller than and larger than minimum commercial size of about 145 mm carapace length. Five female crab were included in the 1974 experiments, but the shells of most were too fragile to withstand the handling associated with tagging and return to pots. Consequently, females were excluded during 1975.

Crab for the experiments were captured in pots usually soaked 1-2 days in Chiniak Bay. Fishing depth ranged about 70-164 m (38-90 fathoms). The vessel moved the fishing gear within the central Chiniak Bay area to increase catch of crab in the desired size ranges and to remain near test pots already concentrated in one area.

Crab were inspected and measured after removal from fishing pots; rejected crab were immediately returned to the sea. A carapace dart tag was placed through the dorsal shell on the posterior left side (Powell 1964). Initially, a hole was punched through the shell to accommodate the nylon tag barb. The barb was then pushed through the shell hole to hold in place a colored plastic disk bearing a serial number and legend. Tagging was rapid, and tagged crab usually remained on deck less than 30 min before the filled test pot was set.

Test pots were balanced on the vessel rail, when filled with tagged crab, so they could be pushed over even though heavily weighted. Occasionally a crab was injured when one or more of its legs protruded through the meshes and were crushed between the pot frame and



ship's rail. At the time of pot retrieval, dead crab found in the pots were inspected to determine whether such injuries might have caused their deaths.

Unbaited Pot Experiment

Escape rates were obtained by allowing pots containing tagged crab to soak for various intervals before retrieval. Tagged crab missing from the pot when it was recovered were presumed to have escaped. Their subsequent recovery in the commercial fishery was compared with conditions of those released directly into Chiniak Bay. Recovery rates were expected to be similar if no injury resulted from confinement or escape effort.

Box Shaped Pots

During 1975, 60 tagged crab (30 undersize and 30 legal size) were placed in each of 24 "standard" pots (Fig. 2). Groups of three pots were lifted after 1, 2, 3, 4, 7, 10, 15, and 16 days. Six groups of four pots, set in 1974, did not have a prescheduled retrieval date except for the first four pots after 4 days. Since we did not know what escape rate to expect, each pot retrieval day (after the first) was based upon the observed escapement at that time. We anticipated that retrieval for the six groups might take 40 days or more. Instead, they were lifted after 4, 6, 8, 10, 14, and 15 days.

Fiberglass Pyramid Pots

This test was limited in scope because our objective was simply to determine whether the escape rate was different from that of standard pots. Thirty undersize and 30 legal-size tagged crab were placed in each of 12 pots grouped in pairs for 1-, 2-, 3-, 4-, 10-, and 16-day soaks.

Radical Pyramid Pots

Numbers of crab and soak durations were the same as for the fiberglass pyramid pots. Two tagged crab were observed floating out of the large top opening in these pots just after the pots were pushed into the water. It is not likely many escaped in this way because the pots were heavier on the door side and tended to descend with one side up preventing crab from floating out the opening. After each pot reached the sea floor, tension was taken up on the buoyline to upright the pot. In spite of this maneuver, several radical pots remained on their sides (indicated by stained web and steel), and escapement promptly approached 100% as crab could walk freely out the misplaced opening. Such "invalid" pots were deleted from the experiment.

Conical Snow Crab Pots

The Japanese-type pot was considerably smaller than the other pots. Consequently, only 15 undersize and 15 legal-size tagged crab were placed in each one (three groups of four pots were attached to groundlines at 18-m (10-fathom) intervals with single buoylines to the surface). As with the standard pots used in 1974, only the first group lift was scheduled after a 4-day soak. The initial escapement was of such magnitude that the remaining groups were lifted after 8-10 days on the bottom.

Crowding Experiment

Occasionally, pots are retrieved that are completely filled with crab. It is difficult to imagine how 200 or more adult crab could enter a pot or, once inside, effectively escape. The effect of crowding upon escape was tested in two groups of three standard box-shaped pots by placing 75 undersize and 75 legal-size tagged crab in each. A few more than the 150 crab could have been accommodated in the pots, but with more than that number some individuals could have fallen out through the tunnel during the setting process.

Baited Pot Experiment

Our objective was to determine whether bait (chopped herring or dead king crab) would motivate tagged crab to remain in pots longer than they would have otherwise, thereby causing increased mortality. Bait is either in the derelict pots at the time of their loss or is formed whenever animals die in the pots. Although it is an accepted fact that crabs are attracted to bait consisting of fish pieces, we did not know if king crab in baited pots would remain longer than those in unbaited pots or if dead king crab attract living crabs. Research conducted by Hancock (1974) with Australian lobsters gave indications that dead members of that species repel their living counterparts.

Standard baited pots were treated in a manner similar to that in experiments with unbaited pots. In one test, chopped pieces of Pacific herring, *Clupea harengus pallasi*, were placed in 1-qt plastic containers that had perforations to allow dispersion of solutes. These commercial style containers were hung in each of six pots with 60 tagged crab and set near other test pots. Soak periods were 1, 3, and 7 days. A second group of six standard pots were each filled with 60 tagged crab along with 15 freshly killed crab of assorted sizes. New crab entering these pots and those entering unbaited pots were recorded as were those tagged crab which remained—to provide an estimate of movement into and out of the pot groups.

Confined Crab Viability Experiment

Duration of confinement in pots was tested in two ways to learn if duration caused mortality or otherwise affected crab survival, even though the crab left the pots before death. First, crab mortalities that occurred during the various soak periods were tabulated and compared. Secondly, returns of tags from the commercial fishery for free-release crab served as controls and were compared with recoveries of crab that had escaped from the various test pots. A significant difference in recovery rates was accepted as reflecting causes associated with the confinement or escape effort.

If recovery were reduced for crab escaping the pots, then we would want to know if it were related to length of confinement. Our experimental procedure did not permit us to record exactly when a particular crab left a study pot. We were, however, able to obtain samples of crab that reflected short (1-4 days) and long (10-16 days) confinements.

Crab that had escaped from pots soaked only 1-4 days were recorded. Because the crab that left the pots after 10 days could not be recorded, we recorded tagged live crab remaining in long-soak pots at the time of their retrieval. Those crab that were apparently uninjured and viable were released, with the tag intact, in a manner similar to the free-released crab. Tag returns from the two groups were compared to determine whether those in the 10- to 16-day group had returns similar to those held 1-4 days.

We recognize certain limitations to this procedure, particularly the fact that those crab designated as "long soak" were subjected to one additional lift and further

on-deck handling. Moreover, we could not assess the possible predation occurring during any of the short-time periods that surface-released crab were returning to the sea floor. However, no marine mammals were in the vicinity.

Incidental Catch Observations

Other animals captured in king crab pots may also suffer the consequences of long confinement. Both invertebrates and fishes were captured during our studies.

No attempt was made to establish escape rates for snow crab, although they were in nearly every pot lifted. Because snow crab are considerably smaller than king crab and scuba observations show them to be more active, it is likely that snow crab can readily escape king crab pots. They may not, however, easily escape from snow crab pots.

Records were kept of our capture of fishes. Fishermen were interviewed to learn how frequently nontarget species were captured in pots.

		Table	e 1.−Es¢	apement a	nd soak	lime of uno	dersize a	nd legal-si	ze king o	rab for va	rious pot	types.		
Crab size and no. of days soaked	(19 No. of pots	lard pots [74-75] Avg. % escaping	pyra No. of	adical mid pots Avg. % escaping	<u>pyra</u> No. of	erglass mid pots Avg. % escaping	 No. of	ow crab cal pots Avg. % escaping	No. of	standard pots Avg. % escaping	wit c No. of	lard pots h dead rabs Avg. % escaping	<u>pots c</u> No. of	ndard crowded Avg. % escaping
Undersize			0	70.0	0									
1	3	31.1	2	73.3	2	11.9	_		2	40.8	2	47.4	—	-
2	3	51.6	2	40.4	2	17.2	_	_	_			—	_	—
3	2	65.9	1	73.1	2	22.3	_		1	82.1	_		_	_
4	5	64.3	2	27.1	2	37.5	-4	26.7	—	—	2	76.3	_	_
5					_		_				_	—	_	_
6	4	78.2	_	_	_			—	_	_		-		_
7	3	76.6	_	—	_	—	_	_	2	91.2	2	76.8	3	96.4
8	-4	85.0			_	—	3	24.7	_			<u> </u>	_	_
9 10				_		-				_	_	—	3	96.5
	6	83.0	_		2	34.3	4	55.8		—		—	—	_
11		_	_		—	—		—	_	—	—	—	_	
12		_	_	_	_	—	_	_	_		—	—	_	
13		-		~	—		_	—	_	—			_	-
14	4	87.0			-		_		_	—	_	—	_	—
15 16	6	91.5 87.2					_	_		—	—	—	_	_
1'5	_3	81.2	_2	80.2	_2	43.4	_	—	_	—	=	_	_	
	43		9		12		11		5		6		6	
Legal (150-	-169 mm	.)												
1	3	26.4	2	71.7	2	23.2			2	21.6	2	28.4	_	_
2	3	37.8	2	47.4	2	56.4			_		_			_
3	2	37.0	1	65.5	2	51.2	_	_	1	_			_	_
4	5	41.3	2	55.2	2	50.4	4	46.3		89.3	2	51.4	_	_
5	_	_				_		_			_	_	_	_
6	4	51.8					_	_		_	_		_	
7	3	53.1	_				_	_	2	68.5	2	55.5	3	84.6
8	4	71.3		_	_	_	3	49.1	_		_	_	_	_
9	_	_	_				_	_	_				3	85.7
10	6	69.4	_		2	41.0	4	71.2	_	_	_	_	_	_
11	_			_	_	_	_			_	_	_		_
12				_	_		_	_	_			_	_	
13	_		_		_	_		_	_	Sector Materia			_	_
14	4	67.7	_	_	_		_		_	_	_	_		
15	6	75.4	_			_		_	_			_	_	_
16	_3	69.0	2	67.2	_2	54.2	_		_				=	_
	43		9		12		11		5		6		6	

RESULTS

Escape From Standard Pots

Percentages of escapement of undersize and legal-size crab from the pots of various designs and configurations are shown in Table 1. Percentage escapement of legal and undersize crab from individual standard pots during various times up to 16 days is revealed in the combined data for 1974 and 1975 (Tables 2, 3). To describe the cumulative percentage escapement with time, the data were first transformed to arcsine values and an average computed for each duration of soaking time. Using the asymptotic

Table	2Escapement of	legal-size	king crab from	standard pots	
	(data from	1974 and	1975 combined).		

Table	3Escapement of	undersize king crab	from standard pots
	(data from 1974 a	nd 1975 experiments	combined).

	,	III 1514 and 1515					anu 1575 exper		inc u/i
Number of days soaked	Percent escapement per pot	Arcsine percent escapement	Average arcsine	Average percent escapement ¹	Number of days soaked	Percent escapement per pot	Arcsine percent escapement	Average arcsine	Average percent escapement
1	3.33 62.07 13.79	10.47 52.00 21.81	28.09	22.2	1	10.34 62.07 20.83	18.72 52.00 27.13	32.62	29.1
2	20.00 10.00 83.33	26.56 18.44 65.88	36.96	36.2	2	50.00 33.37 71.43	45.00 35.24 57.67	45.97	51.7
3	46.43 27.59	42.94 31.69	37.32	36.8	3	$70.34 \\ 61.54$	57.04 51.65	54.34	66.0
4	33.33 26.67 48.28 48.28 50.00	35.24 31.11 44.03 44.03 45.00	39.88	41.1	4	71.43 66.67 53.57 69.23 60.71	57.67 54.76 47.06 56.29 51.18	53.39	64.4
6	43.33 37.04 76.92 50.00	41.15 37.47 61.27 45.00	46.22	52.1	6	85.71 48.15 96.67 82.14	67.78 43.97 79.53 64.97	64.06	80.9
7	53.85 65.38 40.00	47.21 53.97 39.23	46.80	53.1	7	77.78 75.00 76.92	61.89 60.00 61.27	61.05	76.6
8	76.67 48.28 62.50 96.67	61.14 44.03 52.24 79.53	59.24	73.8	8	96.67 70.00 73.33 100.00	79.53 56.79 58.89 90.00	71.30	89.7
10	$100.00 \\96.67 \\60.71 \\96.67 \\20.69 \\41.38$	90.00 79.53 51.18 79.53 27.06 40.05	61.22	76.8	10	$ \begin{array}{r} 100.00 \\ 100.00 \\ 75.86 \\ 96.55 \\ 40.74 \\ 84.62 \\ \end{array} $	90.00 90.00 60.60 79.37 39.64 66.89	71.08	89.5
14	66.67 55.56 58.62 90.00	54.76 48.22 49.95 71.56	56.12	68.9	14	92.86 68.97 86.21 100.00	74.55 56.17 68.19 90.00	72.23	90.7
15	$100.00 \\ 82.76 \\ 57.69 \\ 100.00 \\ 48.15 \\ 64.00$	90.00 65.50 49.43 90.00 43.97 53.13	65.34	82.6	15	100.00 93.10 82.76 100.00 89.66 83.33	90.00 74.77 65.50 90.00 71.28 65.88	76.24	94.4
16	82.14 67.86 57.14	64.97 55.49 49.08	56.51	69.5	16	96.67 83.33 81.48	79.53 65.88 64.52	69.98	88.3

¹Average arcsine retransformed to percentage escapement.

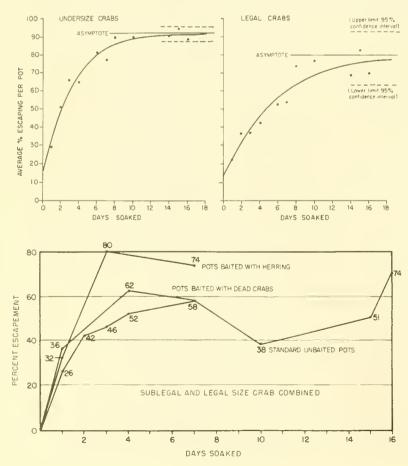
¹Average arcsine retransformed to percentage escapement.

regression technique described by Stevens (1951), a curve of the form $y = A + BR^x$ was fitted⁵ to the data. In this model, y is the average arcsine and x is the duration of time in days. The asymptote (A) of the curve, when retransformed to the original scale, is the estimated value to which the cumulative percentage escapement tends. Estimated values (in the arcsine scale) of the parameters follow:

	F	<u>s</u>	Standard deviation	
Size	В	R	А	of A
Legal-size crab (120-139 mm) Undersize crab	-42.098	0.8421	63.715	5.451
(150-169 mm)	-51.711	0.7604	73.758	2.278

Using these values and retransforming to the original scale, we estimated the cumulative percentage escapement with time (Fig. 3). Also shown in Figure 3 are observed data points and a 95% confidence interval for the asymptote. For legal-size crab, the estimated asymptote was 80.4% with lower and upper 95% confidence limits of 63.5% and 93.0%. For undersize crab the esti-

⁶The asymptotic regression analysis was completed using a computer program written by George Hirschhorn of the Northwest and Alaska Fisheries Center, National Marine Fisheries Service, NOAA, Seattle, WA 98112.



mated value was 92.2%, with lower and upper confidence limits of 87.4% and 95.9%.

Effect of Bait or Dead Crab

Bait in the form of chopped herring or dead crab did not "hold" tagged king crab in the test pots. Crab left baited pots more rapidly than unbaited pots (Fig. 4). The occurrence of new untagged king crab at time of retrieval in the test pots baited with herring was many times greater than pots containing dead crab or no bait (Fig. 5). After 7 days, the new entries in herring-baited pots approached the rates for the unbaited and dead-crabbaited pots, indicating that the herring became less effective as bait with time. Dead crab in test pots did not attract live king crab to the pots.

Mortality in Pots

Crab remains found in each pot were examined for tag numbers or scars. No unmarked crab were found dead. It is unlikely that any dead crab were unaccounted for as the carapaces remained intact even during a 15-day soak, and the pot mesh-size was small enough to prevent shells from falling out during the lift. Mortality did not increase with time of soak (Table 4). However, the 15-day soak was a relatively short period to observe mortality caused by confinement. Natural mortality, tagging injury, and handling probably all contributed to the

Figure 3.—Average escapement retransformed to percent for small and large king crab from standard pols (data from 1974 and 1975).

Figure 4.—King crab escapement from baited and unbaited pots after various soak intervals.

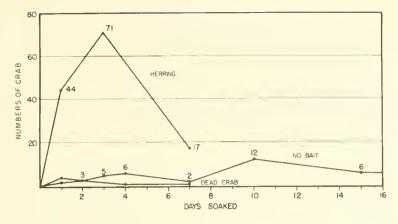


Figure 5.—Entry of new king crab (large and small combined) into pots containing herring, dead crab, or no bait.

observed mortality. As noted above, injuries did occur when crab-laden pots were pushed across the ship's rail and over the side. Some legs protruding through bottom meshes were damaged, particularly in the experiment where 150 crab were crowded in each pot. We believe this may have contributed to the mortality observed for both legal-size and undersize crab in that experiment. However, mortalities occurred to both injured and apparently uninjured crab.

Tag Returns

Returns of tagged crab escaping pots were greater in 1975 (30.0%) than during 1974 (16.0%) even though fishing effort was somewhat less in 1975 (Tables 5, 6). Moreover, we used a two-color, highly visible tag during 1975, which was more likely to attract attention of fishermen or processors than the single-color (dull orange) tag used in 1974.

Recovery of escaped undersize tagged crab was less in all experiments than for legal-size crab. However, there is no evidence that higher tagging loss caused this. On several occasions, fishermen reported seeing a tag on an undersize crab as it was being released into the water but too late to retrieve it. Small crab taken upside down from pots by commercial fishermen were not turned over before release. Thus carapace tags may have been overlooked. Six of the 10 vessels returning most of the 1975 tags were among the top 10 vessels returning tags in 1974. These vessel crews were especially alert to the presence of tags on both undersize and legal-size crab.

Viability of Escaped Crab

If confinement in pots contributed to crab mortality, either in the pots or after escapement, we would expect mortality to be positively correlated with length of soak. No such correlation was observed to the end of confinement, but subsequent recovery of tagged crab indicated one correlation. The viability of crab that escaped the pots was tested by comparing recoveries of tagged crab from various experiments using pots with those freereleased. The latter crab were promptly tagged and released except for the initial group in 1974, which was held for under 2 days in the live tank. All were released in the area where experimental pots were soaking. As a result, free-release crab were distributed at intervals throughout the escape period of crab emerging from soaking pots.

Statistical tests, based upon the "G" statistic (Sokal and Rohlf 1969), showed no significant difference (30% level) in percentage recovered among 1975 free-releases and 1-4 day confinement for both undersize and legalsize crab. However, percentage recovered for both undersize (2 returned from 86 released) and legal-size (21 returned from 120 released) crab, 2.3% and 17.5%, respectively, confined for 10-16 days was significantly (P <0.05) smaller than for the free-release groups (34.9%) undersize and 35.2% legal size) and those confined for 1-4 days (31.4% and 33.1%). Furthermore, the recovery percentage for undersize crab confined 10-16 days was significantly less (P < 0.05) than that for legal-size crab confined for the same length of time. Only 1975 data were compared in this analysis to reduce effect of less visible tags used during 1974.

Incidental Catches

Those commercial fishermen interviewed agreed that the occurrence of other fish and invertebrate species in crab pots varied widely by fishing location and time of year. At times, fishermen using small-mesh web on their pots captured one or more Pacific cod in each pot lifted; Pacific halibut were taken less often. However, the fishermen reported that under some conditions halibut were present in up to 9% of their commercial pots lifted. All fish, except for viable halibut, were used for crab bait.

We captured both Pacific halibut and Pacific cod in Chiniak Bay. The remains of eight halibut, ranging in length from 84 cm to 123 cm, and six cod, from about 60 cm to 70 cm, were taken from 121 lifts during 1975. Soak time averaged 2 days. Occurrence was 6.6% for halibut and 5.0% for cod. All cod were viable, whereas only one halibut was alive. Six halibut were captured during the 1974 tests. Fishing effort, although not recorded, was considerably less than in 1975.

			Undersize		Legal size					
Pot style	Days	No.	No. found	% of	No.	No. found	% of			
tested	soak	tagged	dead	tagged	tagged	dead	tagged			
Standard	4	88	2	2.3	90	1	1.1			
(1974)	6	117	4	3.4	119	10	8.4			
x ,	8	120	0	0.0	119	6	5.0			
	10	120	3	2.5	120	3	2.5			
	14	120	4	3.3	119	3	2.5			
	15	120	3	2.5	120	6	5.0			
		685	16	2.3	687	29	4.2			
Standard	1	85	3	3.5	90	2	2.2			
(1975)	2	90	9	10.0	90	5	5.6			
(3	60	7	11.7	60	3	5.0			
	4	60	6	10.0	60	1	1.7			
	7	90	9	10.0	90	13	14.4			
	10	90	8	8.9	90	4	4.4			
	15	77	2	2.6	88	11	12.5			
	16	90	3	3.3	89	5	5.6			
	**	642	47	7.3	657	44	6.7			
Standard	7	225	23	10.2	225	21	9.3			
(crowded)	9	225	20	9.3	225	24	10.7			
(crowded)	0	450	44	9.8	450	45	10.0			
0. 1 1	1									
Standard	1 3	60 30	1 2	$1.7 \\ 6.7$	60 30	0 2	0.0			
(with bait)	3						6.7			
	1	$\frac{60}{150}$	4	6.7	$\frac{59}{149}$	$\frac{5}{7}$	8.5			
N7 .1		150 60					4.7			
Nesting	4 8		2 3	3.3	60	2 5	3.3			
snow crab	10	45 60	4	6.7	45		11.1			
	10		-4	6.7	60	5	8.3			
		165		5.4	165	12	7.3			
Nesting	1	60	2	3.3	60	4	6.7			
fiberglass	2	60	2	3.3	60	14	23.3			
pyramid	3	60	10	16.7	60	11	18.3			
	4	60	1 9	1.7	60 60	8	13.3			
	10 16	59 60	9	15.3 0.0	60 60	6 1	10.0			
	10	359	$\frac{0}{24}$	6.7	360	44	$\frac{1.7}{12.2}$			
N7	1									
Nesting	1	60 5.0	0	0.0	60 60	0	0.0			
radical	2 3	56	2	3.6	60 20	1	1.7			
pyramid		30 60	4	13.3	30	1	3.3			
	4	60	1	1.7	60 walid	2	3.3			
	10 16	60	4	u 6.7	ivaua 60	7	11.7			
		266	11	4.1	$\frac{00}{270}$	11	4.1			
Standard	1	60	3	5.0	60	3	5.0			
(with planted	4	60	1	5.0	60 60	2	3.3			
dead crab)	7	60	9	15.0	60	4	3.3 6.7			
acau crau)	1	00	5	10.0	00	-4	0,1			

Table 4.—Observed mortality in pots at retrieval for lagged king crab confined in pots of various designs or configurations; except where noted, pots were unbailed.

SUMMARY AND CONCLUSIONS

Analysis of the data indicates that an average of 92% of large undersize king crab and 80% of small legal-size king crab would escape from standard pots. Interpreted conversely, these data indicate retention of an average of 8%of undersize and 20% of legal-size crab.

With respect to crab confined in pots, experiments show that the presence of herring bait or dead crab did not reduce the escape of crab from the pots. Crab that escaped after 1-4 days were shown by tag recoveries not to have suffered additional postescape mortality as a result of short-term confinement. On the other hand, 10-16 day confinement resulted in reduced recovery. Any procedure which would permit rapid escape of king crab from the pots would, therefore, introduce healthier viable crab back into the commercial stocks.

Although we did not make a detailed analysis of capture of species other than king crab, commercially useful fishes were found in the pots. These included the valuable Pacific halibut.

We must emphasize that we do not know how many

	Free 1	elease	3	Stand	lard p bait	oot	Jar stand	nmed ard p	Snow crab pot			
Days	No.	Retur	ned	No.	Retu	rned	No.	Returned		No.	Returne	
soaked	released	No.	°,°C	escaped	No.	¢ _č	escaped	No.	%	escaped	No.	%
0	694	170	24		_	_	_	_	_	_	_	_
4	_			87	14	16	_			43	6	14
6	_	_		145	20	14	_	_	_	_	_	_
7			_	_			368	57	15	_		_
8	_	_		183	35	19	_		_	31	4	13
9			_				370	63	17			
10			_	213	37	17	_			70	20	29
14				180	21	12						
15			_	208	- 27	13	_	_		_		_
		Total	l	1,016	154	15.2	738	120	16.3	144	30	20.8

Table 5.—Combined return of tags from undersize and legal-size king crab that escaped from each 1974 experiment during various soak intervals.

Table 6.—Combined return of tags from undersize and legal-size king crab that escaped from each 1975 experiment during various soak intervals.

	Standard pots										Pyramid pots							
	Free release			N	o bait		Herri	ng baite	ed pot	Baited	d pot (dee	d crab)	Rad	ical de	sign	Тур	ical de	esign
Days soaked	No. released	no. returned	C.	No. escaped	No. returned	C,C	No. escaped	No. returned	,0 [,]	No. escaped	No. returned	e ^c	No. escaped	No. returned	5	No. escaped	No. returned	00
0	365	128	35		_	_		4-18-884	_		_	_	_			_	_	
1				49	12	24	37	11	30	43	11	26	87	35	40	20	12	60
2	_	_		75	25	33			_	_			50	20	40	36	7	19
3				56	14	25	48	16	33			_	38	16	42	36	9	25
4			_	64	15	23	_		_	75	26	35	48	18	38	48	14	29
7	_			103	30	29	88	34	39	70	20	29	_		_	_		
10		_	_	67	20	30	_	_	_	_	_	_		_	_	39	10	26
15	_			57	22	39	_					_	_	_	_		_	
16		_		134	28	21							80	23	29	_58	14	24
		То	tal	605	166		173	61		188	57		303	112		237	66	
		Av	erage			27.4			35.3			30.3			37.0			27.8

king crab enter derelict pots and, until this is determined, the impact of lost pots upon the Alaska king crab population is uncertain.

ACKNOWLEDGMENTS

Guy Powell, and Rod Kaiser, Alaska Department of Fish and Game, Kodiak, were instrumental in the success of these experiments by reviewing experimental plans. Powell supervised the recovery of our crab tags. Ray Spagnola, master of the chartered crab vessel Tammy, and his crew contributed substantially to the field operations. Robert Loghry and Craig Forrest, Biological Technicians with the National Marine Fisheries Service, Auke Bay, Alaska, participated in all of the field studies. Rene Cerda, visiting scientist from the University of Valparaiso, Chile, participated during 1975.

LITERATURE CITED

HANCOCK, D. A.

1974. Attraction and avoidance in marine invertebrates — their possible role in developing an artificial bait. J. Cons. 35:328-331. HIPKINS, F. W.

1974. A trapping system for harvesting sablefish. U.S. Dep. Commer., NOAA, Natl. Mar. Fish. Serv., Fish. Facts-7, 20 p. POWELL, G. C.

1964. Fishing mortality and movements of adult male king crabs, Paralithodes camtschatica (Tilesius), released seaward from Kodiak Island, Alaska. Trans. Am. Fish. Soc. 93:295-300.

REARDEN, J.

1976. Alaska's king crab fishery. Alaska 42(3):4-6, 71-72, 74-76. SOKAL, R. R., and F. J. Rohlf.

1969. Biometry. W. H. Freeman and Co., San Francisco, Calif., 776 p.

STEVENS, W. L.

1951. Asymptotic regression. Biometrics 7:247-267.

.

672. Seasonal occurrence of young Guld menhaden and other fishes in a northwestern Florida estuary. By Marlin E, Tagatz and E, Peter H Wilkins, August 1973, iii + 14 p., 1 fig., 4 tables. For sale by the Superintendent of Documents, U.S. Government Printing Office, Washington, D.C. 20402.

673. Abundance and distribution of inshore benthic fauna off southwestern Long Island, N.Y. By Frank W. Steimle, Jr. and Richard B. Stone, December 1973, iii ± 50 p., 2 figs. 5 app. tables

674 Lake Erie bottom trawl explorations, 1962-66. By Edgar W. Bow man. January 1974, iv + 21 p., 9 figs., 1 table, 7 app. tables.

675. Proceedings of the International Billfish Symposium, Kailua Kona, Hawaii, 9-12 August 1972. Part 1. Report of the Symposium March 1975, iii + 33 p.; Part 2. Review and contributed papers. July 1974, iv + 355 p. (38 papers); Part 3. Species synopses June 1975, iii + 159 p. (8 papers) Richard S Shonura and Francis Williams (editors). For sale by the Superinteodent of Documents, U.S. Government Printing Office, Washington, D.C. 20402.

676. Price spreads and cost analyses for finfish and shellfish products at different marketing levels. By Erwin S. Penn, March 1974, vi + 74 p., 15 figs, 12 tables, 12 app. figs., 14 app. tables. For sale hy the Superintendent of Documents, U.S. Government Printing Office, Washington, D.C. 20402.

677. Abundance of benthic macroinvertebrates in natural and altered estuarine areas. By Gill Gilmore and Lee Trent. April 1974, iii + 13 p., 11 figs. 3 tables, 2 app tables. For sale by the Superiotendent of Documents, U.S. Government Printing Office, Washington, D.C 20402.

678. Distribution, abundance, and growth of juvenile sockeye salmon, *Oncorhynchus nerka*, and associated species in the Naknek River system, 1961-64. By Robert J. Ellis. September 1974, v + 53 p., 27 figs., 26 tables For sale by the Superintendent of Documents, U.S. Government Printing Office, Washington, D C. 20402.

679. Kinds and abundance of zooplankton collected by the USCG icebreaker *Glacter* in the eastern Chukchi Sea, September-October 1970. By Bruce L. Wing August 1974, iv + 18 p., 14 figs., 6 tables For sale by the Superintendent of Documeots, U.S. Government Printing Office, Washington, D.C. 20402.

680. Pelagic amphipod crustaceans from the southeastern Bering Sea, June 1971 By Gerald A. Sanger July 1974, iii + 8 p., 3 figs , 3 tables. For sale by the Superintendent of Documeots, U.S. Government Printing Office, Washington, D.C. 20402.

681 Physiological response of the cuncer, *Tautogolabrus adspersus*, to cadmium. October 1974, iv + 33 p. 6 papers, various authors. For sale by the Superintendent of Documeots, U.S. Government Prioting Office, Washington, D.C. 20402.

682. Heat exchange between ocean and atmosphere in the eastern North Pacific for 1961-71. By N. E. Clark, L. Eher, R. M. Laurs, J. A. Renner, and J. F. T. Saur. December 1974, iii + 108 p., 2 figs., 1 table, 5 plates.

683. Bioeconomic relationships for the Maine lobster fishery with consideration of alteroative management schemes. By Robert L. Dow, Frederick W. Bell, and Donald M. Harriman. March 1975, v + 44 p. 20 figs., 25 tables. For sale by the Superintendent of Documents, U.S. Government Printing Office, Washington, D.C. 20402

684 Age and size composition of the Atlantic menhaden, *Brevoortia* (vranus, purse seine catch, 1963-71, with a brief discussion of the fishery. By William R Nicholson. June 1975, iv + 28 p., 1 fig., 12 tables, 18 app, tables. For sale by the Superintendent of Documents, U.S. Government Printing Office, Washington, D.C. 20402.

685. An annotated list of larval and juvenile fishes captured with surface-towed meter net in the South Atlantic Bight during four RV *Dolphin* cruises between May 1967 and February 1968. By Michael P. Fahay. March 1975, iv + 39 p., 19 figs., 9 tables, 1 app. table. For sale by the Superintendent of Documents, U.S. Government Printing Office, Washington, D C $_{\rm 20402.}$

686 Pink salmon, Oncorhunchus gorbuscha, tagging experiments in southeastern Alaska, 1938-42 and 1945. By Roy E. Nakatani, Gerald J. Paulik, and Richard Van Cleve. April 1975, iv + 39 p., 24 figs, 16 tables. For sale by the Superinteodent of Documeots, U.S. Government Printing Office, Washington, D.C. 20402

687 Annotated hibliography on the biology of the menhadens, Genus Brevoortta, 1963-1973 By Joho W Reintjes and Peggy M. Kenev April 1975, 92 p. For sale by the Superioteodent of Documents, U.S. Government Printing Office, Washington, D.C. 20402.

688 Effect of gas supersaturated Columbia River water on the survival of juvenile chinook and coho salmon. By Theodore H. Blahm, Robert J. McConnell, and George R. Snyder – April 1975, iii + 22 p., 8 figs., 5 tables, 4 app. tables. For sale by the Superintendent of Documents, U.S. Government Prioting Office, Washington, D.C. 20402.

689 Ocean distribution of stocks of Pacific salmon, Oncorhynchus spp., and steelhead trout, Salmo gairdneru, as shown by tagging experiments. Charts of tag recoveries by Caoada, Japan, and the United States, 1956-69 By Robert R. French, Richard G. Bakkala, and Doyle F. Sutherlaod. June 1975, viii + 89 p., 117 figs., 2 tables. For sale by the Superintendent of Documents, U.S. Government Printing Office, Washington, D.C. 20402.

690 - Migratory routes of adult sockeye salmon, Oncorhynchus nerka, in the eastern Bering Sea and Bristol Bay. By Richard R. Straty, April 1975, iv + 32 p., 22 figs., 3 tables, 3 app. tables. For sale by the Soperintendent of Documents, U.S. Government Printing Office, Washington, D.C. 20402

691 – Seasonal distributions of larval flatfishes (Pleuronectiformes) on the continental shelf between Cape Cod, Massachusetts, and Cape Lookout, North Carolina, 1965 66. By W. G. Smith, J. D. Sibunka, and A. Wells. June 1975, iv + 68 p., 72 figs., 16 tables.

692 Expendable bathythermograph observations from the NMFS/MARAD Ship of Opportunity Program for 1972. By Steven K. Cook June 1975, iv + 81 p., 81 figs. For sale by the Superintendent of Documents, U.S. Government Printing Office, Washington, D.C. 20402.

693 Daily and weekly upwelling indices, west coast of North America, 1967-73. By Andrew Bakun – August 1975, iii + 114 p., 3 figs., 6 tables.

694 Semiclosed seawater system with automatic salinity, temperature and turbidity control. By Sid Korn September 1975, iii + 5 p., 7 figs., 1 table

695 Distribution, relative abundance, and movement of skipjack tuna, Katsuwonus pelamis, in the Pacific Ocean based on Japanese tuna longline catches, 1964-67. By Walter M. Matsumoto. October 1975, iii + 30 p., 15 figs., 4 tables.

696 Large-scale air-sea interactions at ocean weather station V, 1951-71. By David M Husby and Gunter R Seckel November 1975, iv + 44 p., 11 figs. 4 tables For sale by the Superintendent of Documents, U.S. Government Printing Office, Washington, D.C. 20402.

697 Fish and hydrographic collections made by the research vessels Dolphin and Delaware II during 1968-72 from New York to Florida. By S. J. Wilk and M. J. Silverman – January 1976, iii + 159 p., 1 table, 2 app. tables. For sale by the Superintendent of Documents, U.S. Government Printing Office, Washington, D.C. 20402.

698 Summer benthic fish fauna of Sandy Hook Bay, New Jersey. By Stuart J. Wilk and Myron J. Silvermao. January 1976, iv + 16 p., 21 figs., 1 table, 2 app. tables. For sale by the Superintendent of Documents, U.S. Government Printing Office, Washington, D.C. 20402.

699. Seasonal sorface currents off the coasts of Vancouver Island and Washington as shown by drift bottle experiments, 1964-65. By W James Ingraham, Jr. and James R. Hastings. May 1976, iii + 9 p., 4 figs., 4 tables.



UNITED STATES DEPARTMENT OF COMMERCE NATIONAL OCEANIC AND ATMOSPHERIC ADMINISTRATION NATIONAL MARINE FISHERIES SERVICE SCIENTIFIC PUBLICATIONS STAFF ROOM 450 1107 N E 4511 ST SEATTLE WA 08105

OFFICIAL BUSINESS

POSTAGE AND FEES PAID U.S. DEPARTMENT OF COMMERCE COM 210

> THIRD CLASS BULK RATE



OREGON DEPT. OF FESH & WILDLIFE MARINE SCIENCE DREVE S NEWPORT, OR 97365

NOAA SCIENTIFIC AND TECHNICAL PUBLICATIONS

NOAA, the National Oceanic and Atmospheric Administration, was established as part of the Department of Commerce on October 3, 1970. The mission responsibilities of NOAA are to monitor and predict the state of the solid Earth, the oceans and their living resources, the atmosphere, and the space environment of the Earth, and to assess the socioeconomic impact of natural and technological changes in the environment.

The six Major Line Components of NOAA regularly produce various types of scientific and technical information in the following kinds of publications:

PROFESSIONAL PAPERS-Important definitive research results, major techniques, and special investigations.

TECHNICAL REPORTS—Journal quality with extensive details, mathematical developments, or data listings.

TECHNICAL MEMORANDUMS—Reports of preliminary, partial, or negative research or technology results, interim instructions, and the like.

CONTRACT AND GRANT REPORTS-Reports prepared by contractors or grantees under NOAA sponsorship. TECHNICAL SERVICE PUBLICATIONS— These are publications containing data, observations, instructions, etc. A partial listing Data serials; Prediction and outlook periodicals; Technical manuals, training papers, planning reports, and information serials; and Miscellaneous technical publications

ATLAS—Analysed data generally presented in the form of maps showing distribution of rainfall, chemical and physical conditions of oceans and atmosphere, distribution of fishes and marine mammals, ionospheric conditions, etc.



information on availability of NOAA publications can be obtained from:

ENVIRONMENTAL SCIENCE INFORMATION CENTER ENVIRONMENTAL DATA AND INFORMATION SERVICE NATIONAL OCEANIC AND ATMOSPHERIC ADMINISTRATION U.S. DEPARTMENT OF COMMERCE

> 6009 Executive Boulevard Rockville, MD 20852